## Lytix Biopharma AS

Encouraging efficacy signal emerging in ongoing Phase II trial

Third quarter 2023 presentation

November 9, 2023





### Disclaimer

This presentation (the "Presentation") has been prepared by Lytix Biopharma AS ("Company") exclusively for information purposes.

The Presentation is being made only to, and is only directed at, persons to whom such presentation may lawfully be communicated ('relevant persons'). Any person who is not a relevant person should not act or rely on the Presentation or any of its contents.

The Presentation does not constitute an offering of securities or otherwise constitute an invitation or inducement to any person to underwrite, subscribe for or otherwise acquire securities in the Company. The release, publication or distribution of the Presentation in certain jurisdictions may be restricted by law, and therefore persons in such jurisdictions into which this Presentation is released, published or distributed should inform themselves about, and observe, such restrictions.

The Presentation contains certain forward-looking statements relating to the business, products, financial performance and results of the Company and/or the industry in which it operates. Forward-looking statements concern future circumstances and results and other statements that are not historical facts, sometimes identified by the words "believes", expects", "predicts", "intends", "projects", "plans", "estimates", "aims", "foresees", "anticipates", "targets", and similar expressions. The forward-looking statements contained in the Presentation, including assumptions, opinions and views of the Company or cited from third party sources are solely opinions and forecasts which are subject to risks, uncertainties and other factors that may cause actual events to differ materially from any anticipated development. Neither the Company nor its employees provides any assurance that the assumptions underlying such forward-looking statements are free from errors nor does any of them accept any responsibility for the future accuracy of the opinions expressed in the Presentation or the actual occurrence of the forecasted developments. The Company assumes no obligation, except as required by law, to update any forward-looking statements or to conform these forward-looking statements to its actual results.

The Presentation contains information obtained from third parties. You are advised that such third-party information has not been prepared specifically for inclusion in the Presentation and the Company has not undertaken any independent investigation to confirm the accuracy or completeness of such information.

An investment in the Company involves risk, and several factors could cause the actual results, performance or achievements of the Company to be materially different from any future results, performance or achievements that may be expressed or implied by statements and information in the Presentation, including, among others, the risk factors described in the Company's information document dated 14 June 2021. Should any risks or uncertainties materialize, or should underlying assumptions prove incorrect, actual results may vary materially from those described in the Presentation.

No representation or warranty (express or implied) is made as to, and no reliance should be placed on, any information, including projections, estimates, targets and opinions, contained herein, and no liability whatsoever is accepted as to any errors, omissions or misstatements contained herein, and, accordingly, neither the Company nor its directors or employees accepts any liability whatsoever arising directly or indirectly from the use of the Presentation.

By attending or receiving the Presentation you acknowledge that you will be solely responsible for your own assessment of the market and the market position of the Company and that you will conduct your own analysis and be solely responsible for forming your own view of the potential future performance of the Company's business.

The Presentation speaks as of November 9, 2023. Neither the delivery of this Presentation nor any further discussions of the Company with any of the recipients shall, under any circumstances, create any implication that there has been no change in the affairs of the Company since such date.



### Presenting team



#### Øystein Rekdal — CEO and co-founder

- Dr. Rekdal's post-doctoral research forms the basis of Lytix Biopharma's technology platform.
- Over the last years Rekdal has been instrumental in the development of intra-tumoral therapy of LTX-315 from preclinical to clinical 'proof of concept'-studies.
- He previously served Lytix in various roles including CSO, and Head of R&D.



#### Graeme Currie - cdo

- Over 30 years of drug development experience in both pharmaceutical and biotechnology companies
- Has successfully led drug development programs and has held key roles in the development of 8 approved drugs.
- Dr. Currie holds a PhD from Aston University in the UK.



#### Gjest Breistein – CFO

- Mr. Breistein has eight years of experience from PwC as an auditor and consultant working with public and private companies across multiple industry sectors.
- Prior to joining Lytix Biopharma, he was in PwC's capital markets group advising clients in capital market transactions, financing and listing processes.



### Scientifically and commercially validated technology

## Unique oncology technology platform with broad pipeline opportunities

 Lead candidate; one completed and promising preliminary results in two ongoing Phase II studies in melanoma and basal cell carcinoma.

## Innovative pipeline that overcomes major challenges in cancer therapy

- Tumor heterogeneity
- Cold tumors
- Resistance



#### Our solution:

 By facilitating effective T-cell priming, Lytix`s molecules can increase the number of cancer patients responding to immune checkpoint inhibitors

#### Scientifically and commercially validated

- Exceptional scientific advisory board
- Asset deal generating revenue in place



### Highlights for the third quarter

- and post-period events
- ATLAS -IT-05 Encouraging preliminary data presented at ESMO 2023
  - Disease control rate of 43% and one patient achieving a partial response to date
  - There is evidence of tumor shrinkage in both injected and non-injected lesions
- Verrica Pharmaceuticals' Phase II study evaluating LTX-315 for the treatment of basal cell carcinoma (BCC)
  - Complete clearance was observed in lesions treated with the highest dose tested
  - Based on the stronger than expected activity observed in patients receiving LTX-315, Verrica has decided to accelerate the clinical development of LTX-315 and to complete the entire Phase II study in H1 2024
- Neoadjuvant study in earlier stage melanoma patients
  - An investigator led Phase II study at Oslo University Hospital, Radiumhospitalet is being planned
  - The study protocol was presented at the 15<sup>th</sup> Nordic Melanoma Meeting, October 12<sup>th</sup>

## Clinical/Operational update



### ATLAS-IT-05

- Phase II study with LTX-315 and pembrolizumab in late-stage melanoma patients refractory to immune checkpoint inhibitors

- A study in advanced melanoma patients who have failed prior anti-PD-1/PD-L1 immune checkpoint therapy
- Aim of the study is to show whether LTX-315 has additional benefit in this very hard-to-treat patient population
- Recruitment of first 20 patients completed mid 2023
- Preliminary data presented at The European Society for Medical Oncology Congress (ESMO) on October 23<sup>rd</sup>, 2023

Positive data opens for expansion into additional cancer types e.g. TNBC, H&N, sarcoma





### Summary based on first data snapshot

- Early safety data (20 patients) and clinical efficacy data (14 patients)
  - Median duration of follow-up was 15 weeks
- The combination regimen demonstrates preliminary signs of tumor shrinkage and prolonged stabilization in heavily pre-treated patients with PD-1/PD-L1 inhibitor refractory metastatic melanoma.
  - Enrolled patients had generally poor prognostic factors and some patients had also failed on double checkpoint inhibition (ipi+nivo) or BRAF/MEK inhibition.
- The efficacy signal is encouraging with a disease control rate of 43% and 1 patient achieving a partial response to date.
- There is evidence of tumor shrinkage in both injected and in non-injected lesions.
- Intratumoral treatment with LTX-315 is well-tolerated with generally mild to moderate adverse events



### Response in injected lesions

- 9 out of 21 (43%) evaluable injected lesions showed 100% complete regression by CT scan after start of treatment
- Any partial responses were not captured in this assessment by CT
- Updated and more mature data on responses in injected lesions will be presented in the future

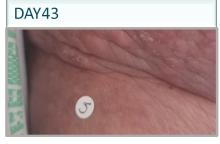


Mean of two longest perpendicular diameters

12mm



NE



0 mm



### Response in injected lesions

 Patient with multiple large tumor lesions on right forearm that were injected with LTX-315\*

 Clear signs of necrosis and regression of injected tumor lesions on Day 43





<sup>\*</sup>Patient was technically classified as PD due to emergence of a small lesion in the finger and the patient is continuing in the study

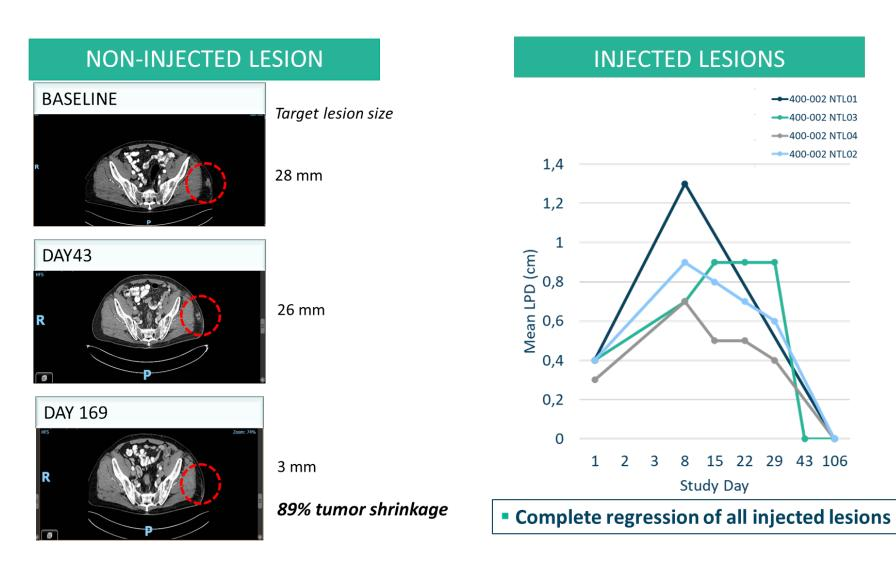


75-year-old male, Stage IVm1a, melanoma (BRAF positive)

Multiple metastases in lymph nodes and gluteal muscle at

Prior treatment with nivolumab and BRAF/Mek inhibitor

### Case #1 - Melanoma patient with clinically relevant local and systemic response



→ 400-002 NTL01

---400-002 NTL03 ---400-002 NTL04

---400-002 NTL02



## 77-year-old female

patient with stage

IVm1a melanoma

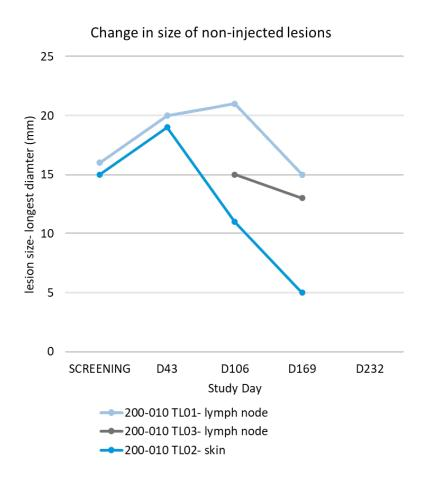
### Prior treatment: nivolumab

Treated 1 lesion on 6 prescribed dosing days and 2 cycles (200 mg) + 4 cycles (400 mg) pembrolizumab

Non-treated target lesions in lymph node and skin

The patient is continuing in the study

# Case #2 – Melanoma patient with clinically systemic response but PD due to new lesion



- Two non-injected lesions (TL01 and TL02) reduced in size (-36%)
- One new lesion (TL03 lymph node) appeared at day 106
- By RECIST 1.1 criteria the patient has a progressive disease

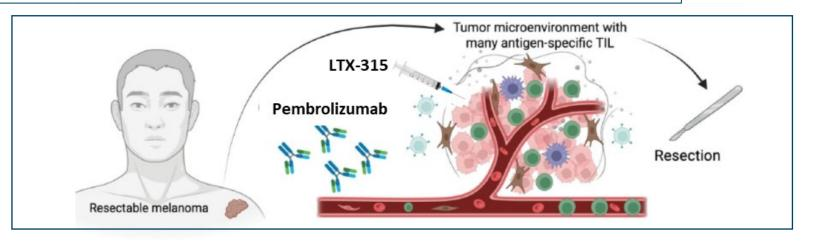


# Planned neoadjuvant study with LTX-315 in earlier stage melanoma patients

- Neoadjuvant LTX-315 added to the currently recommended neoadjuvant treatment (immune checkpoint inhibitor, pembrolizumab) for resectable stage III/IV melanoma
- Oslo University Hospital Norwegian Radium Hospital
- Principal investigator, dr. Henrik Jespersen, Head of melanoma oncology, Oslo University Hospital
  - Radiumhospitalet
- Study start: 1H 2024
- Rationale:
  - Investigate any added clinical effect of LTX-315 in earlier stage patients with a stronger immune system
  - Expected to result in more effective T-cell priming and reduce risk of relapse compared with pembrolizumab monotherapy

**Neoadjuvant therapy:** Treatment before surgery

Lytix molecules may have a potential in neoadjuvant setting in several cancer indications







### Verrica Pharmaceuticals

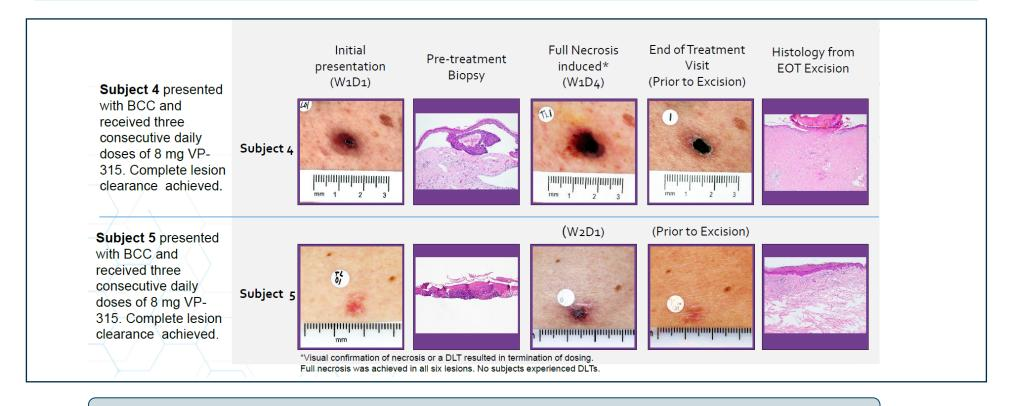
- Phase II study in good progress
- Verrica reported promising interim Phase II data with LTX-315 (VP-315) at the
   2023 AAD Innovation Meeting on August 11<sup>th</sup>
- In the presentation, Dr. Neal Bhatia MD, Director of Clinical Dermatology Therapeutics Clinical Research in San Diego, stated:
  - Subjects received once daily dosing of VP-315 in up to two BCC lesions for up to six treatments over a two-week period.
  - Six lesions were treated with 8 mg of VP-315 and surgically removed at Day 49 (Range 35-70), followed by histological evaluation.
  - Consistent clinical and histological clearance of treated BCC lesions was observed with the 8 mg dose of VP-315 in 4 of 6 subjects. The other 2 subjects showed a partial response (95% and 30% tumor clearance).
  - These early encouraging results from Part 1 support VP-315 as a potential non-surgical therapeutic approach for BCC.
  - Part 2 of the Phase II study is expected to be completed 1H 2024.





# Positive early results from ongoing Phase II study in basal cell carcinoma

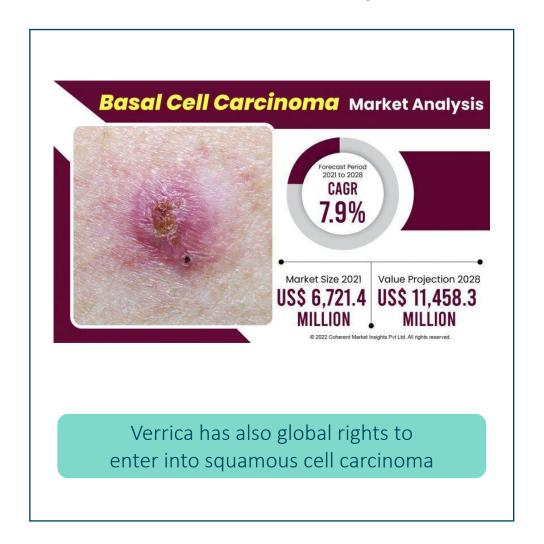
Of the six patients treated with LTX-315 at the highest dose, complete clearance was observed in four injected lesions, 95% and 30% clearance in two other injected lesions



Phase II study expected to be completed mid 2024



# A success in basal cell carcinoma represents a significant value increase for Lytix



- Current treatment(s) for BCC are invasive, painful, disfiguring, and may require destruction of healthy tissue
  - LTX-315 represent a non-surgical alternative for patients suffering from skin cancer
- The BCC market size is expected to increase from 6.7 billion USD in 2021 to 11.4 billion USD by 2028
- Worldwide license agreement with LTX-315 for specific types of skin cancer
  - Regulatory and sales milestones at >100 mill. USD
- Royalty rates from low double-digits to midteens (net sales)

16



## Pipeline

Product candidate	Description	Indication	Discovery	Preclinical	Phase I	Phase II	Phase III
LTX-315	ATLAS-IT-05 Pembrolizumab (Keytruda®)	Melanoma patients progressed on checkpoint inhibitors					
	Phase II by Verrica Pharmaceuticals (monotherapy)	Basal cell carcinoma					
	ATLAS-IT-06 NeoLIPA	Neoadjuvant resectable melanoma patients					
	ATLAS-IT-04 Adoptive Cell Therapy	Advanced soft tissue sarcoma		COMPLETE	D		
LTX-401	Monotherapy	Solid tumors (deep-seated lesions)					
Undisclosed chemistry		Not applicable	-				

# Key figures



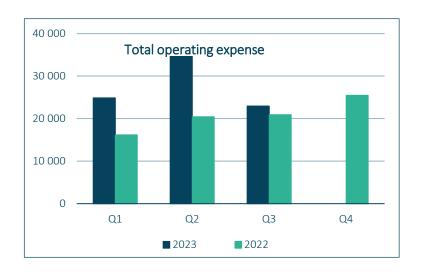
### Key figures – profit and loss

Amounts in NOK thousands	Unaudited Q3 2023	Unaudited Q3 2022	FY 2022
Total operating income	4,292	2,972	17,273
Total operating expenses	(22,936)	(20,915)	(82,968)
Loss from operations	(18,643)	(17,944)	(65,695)
Loss for the period	(18,248)	(11,148)	(56,006)

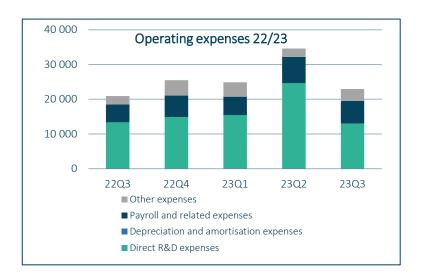
- Total operating income for Q3 2023 includes NOK 3,917 thousand in revenue from our licensing partner Verrica. This revenue is for sale of LTX 315 for use in Verrica's development program
- Total operating expenses increased by NOK 2,020 compared to same period last year but decreased compared to Q2 2023. The reason for the decrease is lower activity in July and August

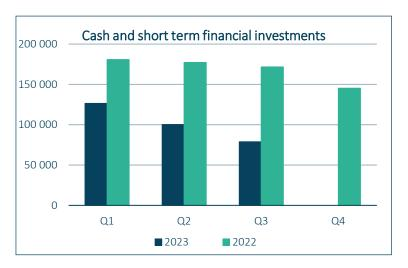


### Key figures











### Key figures

### balance sheet

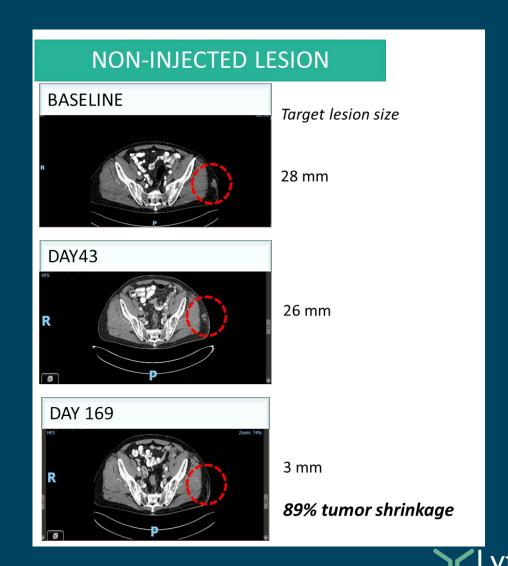
	Unaudited	Unaudited	
Amounts in NOK thousands	30.09.2023	30.09.2022	31.12.2022
Assets			
Property, plant and equipment	127	137	124
Trade and other receivables	1,252	5,656	6,735
Short-term financial investments	32,609	49,909	50,606
Cash and cash equivalents	46,158	121,671	94,552
Total assets	80,147	177,374	152,017
Shareholder's equity and liabilities			
Total equity	68,952	163,883	135,126
Total liabilities	11,195	13,491	16,891
Total equity and liabilities	80,147	177,374	152,017

At the end of the period, cash plus short-term financial investments were NOK 78.8 million, compared to NOK 145.2 million as of 31 December 2022 and NOK 171.6 million as of 30 September 2022.

## Outlook

### Key objectives

- × Clinical development
  - Continue to monitor the 20 patients enrolled in ATLAS-IT-05 study (Top line data will be shared Q1 2024)
  - An amendment for the initiation of an expansion cohort with up to 20 additional patients in process to be submitted
  - Continue to support Verrica Pharmaceuticals'
     Phase II trial with LTX-315 in BCC
  - Support and initiate the investigator driven Phase II study with LTX-315 in the neoadjuvant setting
  - Validate additional opportunities to leverage our innovative pipeline of molecules
- Continue to capture value in the immunooncology space
  - Commercial collaborations
  - Partnering



## Q&A

IR enquiries: gjest.breistein@lytixbiopharma.com



## Interim Financial Statements



### Condensed Interim statement of profit and loss

Amounts in NOK thousands	Unaudited Q3 2023	Unaudited Q3 2022	Unaudited YTD 2023	Unaudited YTD 2022	FY 2022
Revenue	3,917	1,409	3,991	1,409	1,409
Other operating income	375	1,563	1,125	14,249	15,864
Total operating income	4,292	2,972	5,116	15,658	17,273
Payroll and related expenses	(6,567)	(5,090)	(19,405)	(14,965)	(21,133)
Depreciation and amortization expenses	(17)	(11)	(45)	(17)	(30)
Direct R&D expenses	(12,952)	(13,347)	(52,994)	(36,127)	(50,974)
Other expenses	(3,399)	(2,467)	(9,945)	(6,406)	(10,832)
Total operating expenses	(22,936)	(20,915)	(82,389)	(57,516)	(82,968)
Loss from operations	(18,643)	(17,944)	(77,273)	(41,858)	(65,695)
Net financial items	395	6,796	7,916	15,046	9,689
Loss before tax	(18,248)	(11,148)	(69,357)	(26,812)	(56,006)
Tax expense	-	-			
Loss for the period	(18,248)	(11,148)	(69,357)	(26,812)	(56,006)



### Condensed Interim statement of financial position

	Unaudited	Unaudited	24.42.2022
Amounts in NOK thousands	30.09.2023	30.09.2022	31.12.2022
Assets			
Non-current assets			
Property, plant and equipment	127	137	124
Total non-current assets	127	137	124
Current assets			
Trade and other receivables	1,252	5,656	6,735
Short-term financial investments	32,609	49,909	50,606
Cash and cash equivalents	46,158	121,671	94,552
Total current assets	80,019	177,237	151,893
Total assets	80,147	177,374	152,017
Shareholder's equity and liabilities			
Issued capital and reserves			
Share capital	4,007	4,007	4,007
Share premium reserve	64,945	159,876	131,119
Total equity	68,952	163,883	135,126
Liabilities			
Current liabilities			
Trade payables	22	6,426	6,997
Other current liabilities	11,173	7,065	9,894
Total current liabilities	11,195	13,491	16,891
Total liabilities	11,195	13,491	16,891
Total equity and liabilities	80,147	177,374	152,017
Total equity and liabilities	80,147	177,374	



### Condensed Interim statement of cash flows

Annual to the MOV the support	<i>Unaudited</i> <b>Q3 2023</b>	Unaudited Q3 2022	Unaudited YTD 2023	Unaudited YTD 2022	FY 2022
Amounts in NOK thousands	Q3 2023	Q3 2022	110 2023	110 2022	11 2022
Cash flows from operating activities					
Loss for the period	(18,248)	(11,148)	(69,357)	(26,812)	56,006)
Adjustments for:					
Depreciation of property, plant and equipment	17	11	45	17	30
Share-based payment expense	1,078	313	3,182	938	1,376
Interest received	(573)		(1,917)		
Increase/decrease in trade and other receivables	4,707	1,987	5,483	24	(1,055)
Increase/decrease in trade and other payables	(9,004)	3,350	(5,696)	153	3,553
Cash generated from operations	(22,024)	(5,487)	(68,259)	(25,680)	(52,102)
Income tax paid	_	_	_	_	_
Net cash flows from operations	(22,024)	(5,487)	(68,259)	(25,680)	52,102)
Investing activities					
Investments in tangible assets	_	(17)	(49)	(154)	(154)
Interest received	573	, ,	1,917	. ,	. ,
Increase/decrease in other investments	9,353	(49,909)	17,998	(49,909)	(50,606)
Net cash from/(used in) investing activities	9,926	(49,926)	19,866	(50,063)	(50,761)
Financing activities					
Proceeds from share issue, not yet registered	-	-	_	133	133
Net cash from/(used in) financing activities	-	-	-	133	133
Net increase/(decrease) in cash and cash equivalents	(12,098)	(55,412)	(48,393)	(75,610)	(102,730)
Cash and cash equivalents at the beginning of the period	58,257	177,084	94,552	197,282	197,282
Cash and cash equivalents at the end of the period	46,158	121,671	46,158	121,671	94,552
	,		/		,